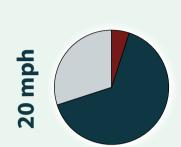
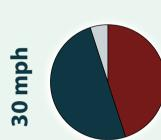
Share the Road - Driving Near Cyclists

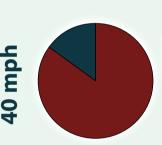
Pedestrian Crashes with Motorists - Survival Rates by Speed of Impact



Uninjured ■Injured ■Death



□Uninjured
■Injured
□Death



Injured
Death

While cyclists and pedestrians should be aware of

their surroundings, there is always risk of an

- Slow down when there are cyclists or pedestrians present.
- Drive slow enough that an abrupt stop can be made if needed to avoid injury.

- Allow at least 3 feet of room when passing a cyclist, or even better give them the entire lane.
- If you do need to pass a cyclist, do not honk the loud noise from behind can startle or disorent the cyclist.

Cyclists have the same rights to the road as motorists - be respectul!

- Refrain from tailgating cyclists.
- Allow cyclists time to traverse intersections.

When paralell parking on city streets, look for cyclists before opening your door.

Don't stop or park in the middle of a crosswalk.

- A clear path to the other side of the street is essential for safe pedestrian crossing.
- This fact is especially true for the visually impaired who rely on other sensory cues to get around.

